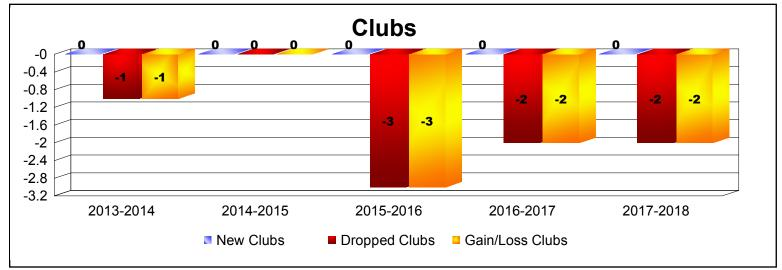
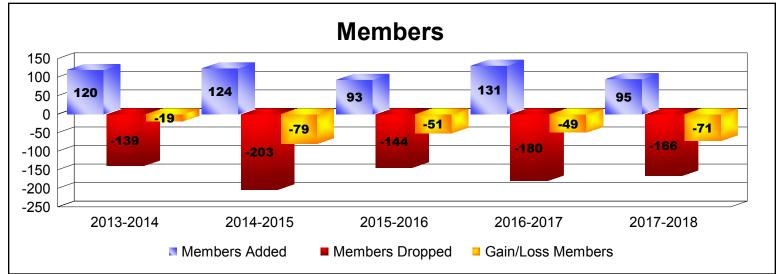
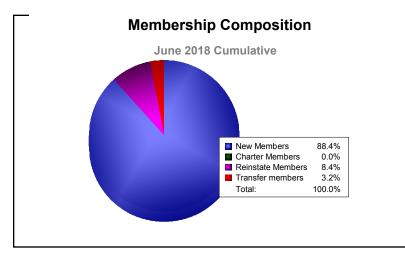
District 29 C

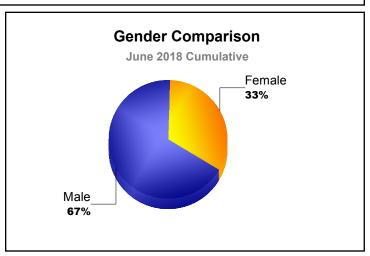
As of June 2018 Cumulative

Year	New Clubs	Dropped Clubs	Gain/ Loss Clubs	New Members	Charter Members	Reinstate Members	Transfer Members	Total Member Added	Total Members Dropped	Gain/ Loss Members
2013-2014	0	-1	-1	108	3	5	4	120	-139	-19
2014-2015	0	0	0	114	0	9	1	124	-203	-79
2015-2016	0	-3	-3	86	0	4	3	93	-144	-51
2016-2017	0	-2	-2	124	0	2	5	131	-180	-49
2017-2018	0	-2	-2	84	0	8	3	95	-166	-71
Average	0	-2	-2	103	1	6	3	113	-166	-54









MBR0065 Page 1 of 1 8/27/2018 9:25:11AM